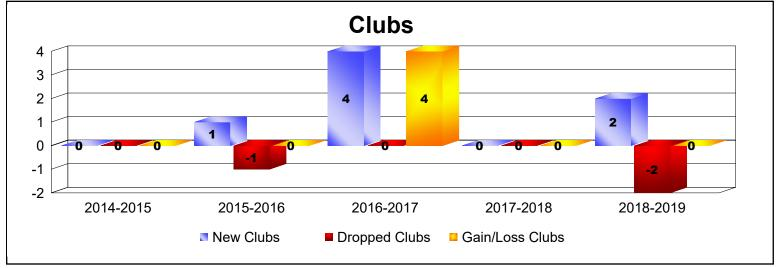
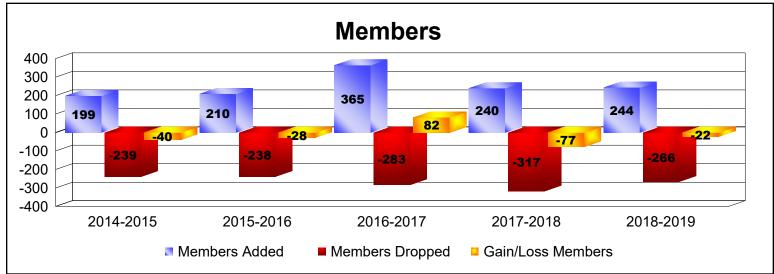
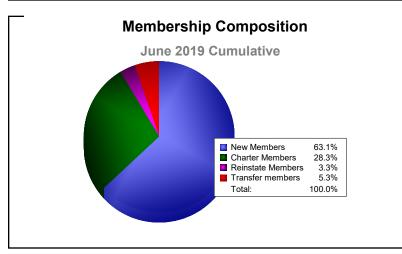
District 32 S

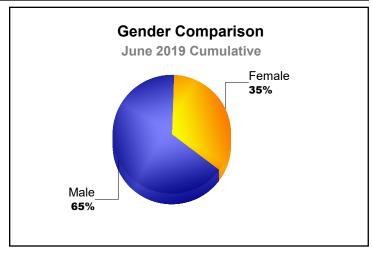
As of June 2019 Cumulative

Year	New Clubs	Dropped Clubs	Gain/ Loss Clubs	New Members	Charter Members	Reinstate Members	Transfer Members	Total Member Added	Total Members Dropped	Gain/ Loss Members
2014-2015	0	0	0	187	1	9	2	199	-239	-40
2015-2016	1	-1	0	172	22	2	14	210	-238	-28
2016-2017	4	0	4	239	107	7	12	365	-283	82
2017-2018	0	0	0	215	1	5	19	240	-317	-77
2018-2019	2	-2	0	154	69	8	13	244	-266	-22
Average	1	-1	1	193	40	6	12	252	-269	-17









MBR0065 Page 1 of 1 10/23/2019 1:29:21PM